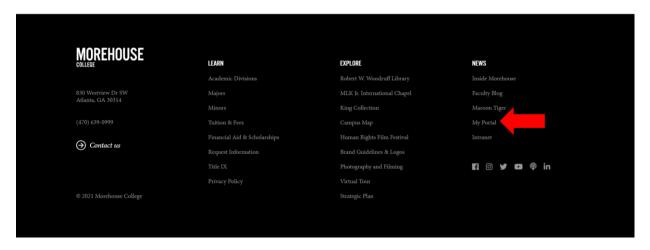
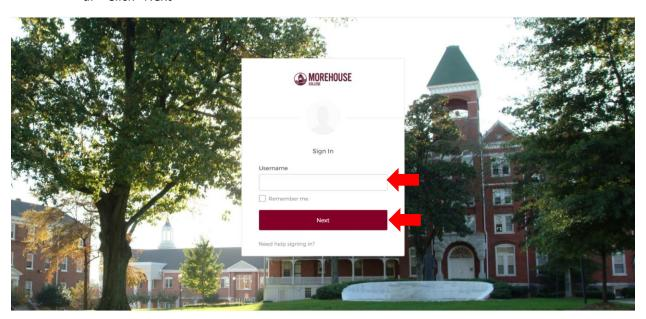


Office of Financial Aid & Scholarships How to view your Missing Financial Aid Requirements via BannerWeb

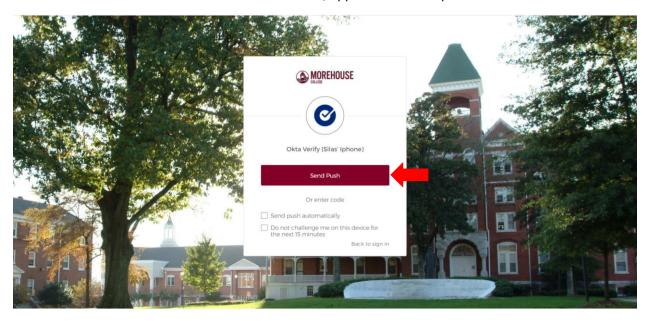
- 1. Go to www.morehouse.edu
 - a. Scroll down to the bottom of the page
 - b. Select "My Portal"




- 2. Provide appropriate login credentials.
 - a. Click "Next"



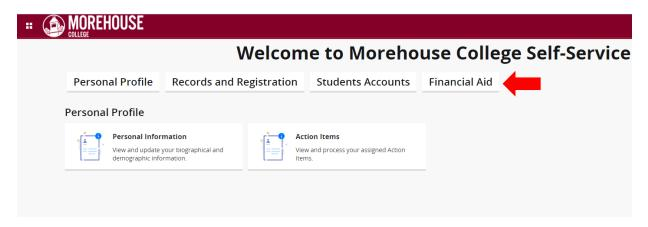
- 3. An Okta Verify push notification will be sent to you.
 - a. Click "Send Push"
 - b. Once notification has been received, approve access request



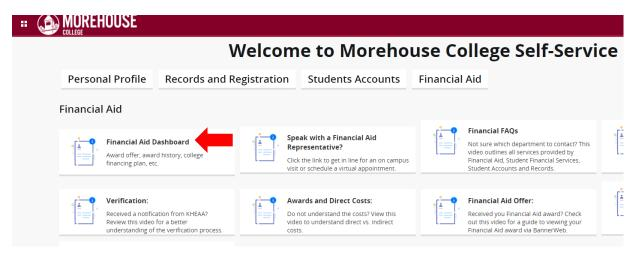
4. Within MyApps, select BannerWeb.



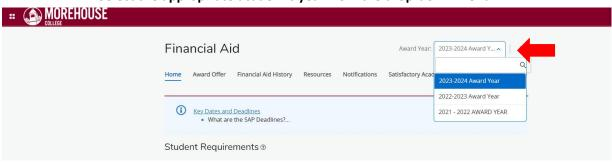
5. Select "Financial Aid"



6. Select "Finanical Aid Dashboard"

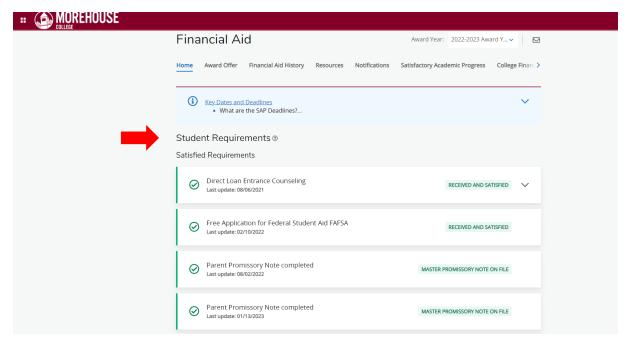


7. Select the appropriate academic year from the drop-down menu.



8. Review the Student Requirements section for all unsatisfied requirements.

a. ** Failure to complete all requirements will result in delay in Financial Aid processing**



Questions?

Email: studentfinancialservices@morehouse.edu

Phone Appointment: Click **HERE** to schedule an appointment

In-Person Walk-ins: To speak with an Advisor during office hours, click HERE to get in line OR text

"MOREHOUSE" to 470-428-7843.

Office Hours:

o Monday – Thursday: 10:00am – 5:00pm

o Friday: 1:00pm – 5:00pm